Simple 90V, 25mA, Temperature Compensated, Constant Current, LED Driver IC

Features

- 5.0 90V operating range (V_{A-B})
- ▶ 25mA ±10% at 5.0 90V
- ▶ 0.01%/°C typical temperature coefficient
- ► No external components (two terminal device)
- Can be paralleled for higher current

Applications

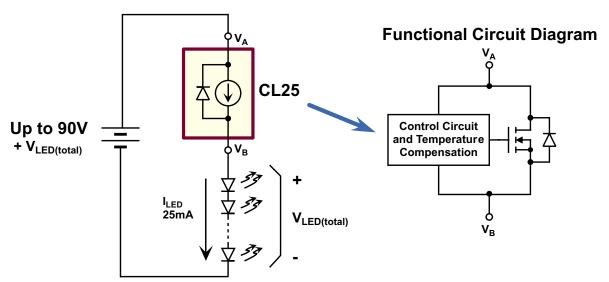
- LED channel lighting
- Industrial lamp indicators
- Accent lighting

General Description

The Supertex CL25 is a high voltage, temperature compensated, constant current source. The device is trimmed to provide a constant current of 25mA±10% at an input voltage of 5.0 - 90V. No external components are required. The device can be used as a two terminal constant current source or constant current sink.

A typical application for the CL25 is to drive LEDs with a constant current of 25mA. Multiple CL2s can also be used in parallel to provide higher currents such as 50mA, 75mA or 100mA. The device is available in TO-92 and TO-243AA (SOT-89) packaging.

Typical Application Circuit



Ordering Information

Device	Package Options						
	TO-92	TO-243AA (SOT-89)					
CL25	CL25N3-G	CL25N8-G					





TO-243AA (SOT-89) (N8)

Thermal Characteristics

Package	Power Dissipation @T _A = 25°C (W)	θ _{JC} (°C/W)	θ _{JA} (°C/W)	
TO-92	0.6	125	170	
TO-243AA (SOT-89)	1.3*	15	78*	


^{*} Mounted on FR4 board; 25mm x 25mm x 1.57mm

Absolute Maximum Ratings

Parameter	Value
Operating voltage, V _{A-B}	100V
Operating junction temperature, T _J	-40°C to +125°C
Storage temperature, T _S	-55°C to +150°C

Absolute Maximum Ratings are those values beyond which damage to the device may occur. Functional operation under these conditions is not implied. Continuous operation of the device at the absolute rating level may affect device reliability. All voltages are referenced to device ground.

Pin Configuration



NC = No Connect

TO92 (N3)

Product Marking



YY = Year Sealed WW = Week Sealed ____ = "Green" Packaging

TO-92 (N3)

<u>C25W</u>

W = Code for week sealed
_____ = "Green" Packaging

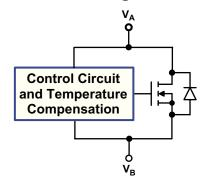
TO-243AA (SOT-89) (N8)

Electrical Characteristics

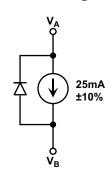
 $(T_A = 25^{\circ}C \text{ unless otherwise specified})$

Sym	Parameter	Min	Тур	Max	Units	Conditions
V _{A-B}	Operating voltage	5.0	-	90	V	
I _{A-B}	Current regulation	22.5	25	27.5	mA	V _{A-B} = 5.0V - 90V
$\Delta I_{A-B}/\Delta T$	I _{A-B} temperature coefficient	-	0.01	-	%/°C	$V_{A-B} = 45V, T_J = -40^{\circ}C \text{ to } +100^{\circ}C$
T _J	Operating junction temperature	-40	-	125	°C	
R _{A-B}	Dynamic resistance	-	300	-	kΩ	

Functional Circuit Diagram

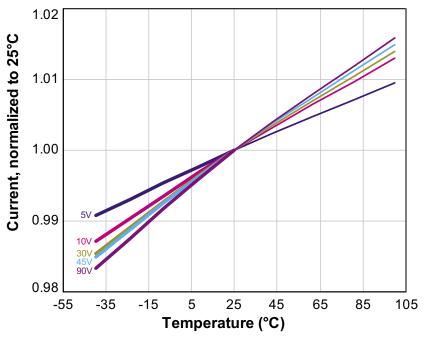


Equivalent Block Diagram

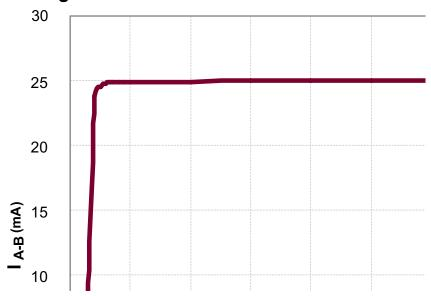


⁻G indicates package is RoHS compliant ('Green')

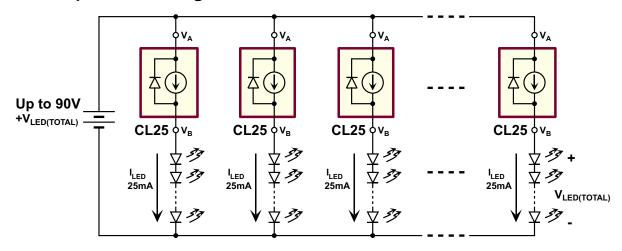
Temperature Characteristics



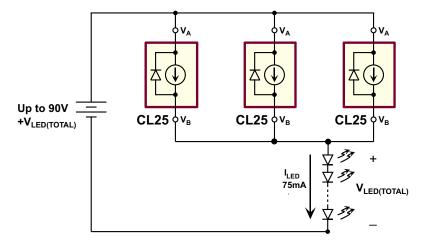
Output Current vs Voltage



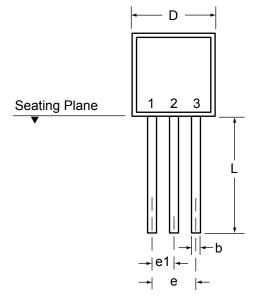
CL25 for Multiple LED Strings

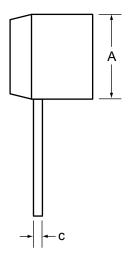


CL25 for Higher Current



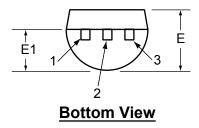
3-Lead TO-92 Package Outline (N3)





Front View

Side View



Symbol		Α	b	С	D	E	E1	е	e1	L
Dimensions (inches)	MIN	.170	.014 [†]	.014 [†]	.175	.125	.080	.095	.045	.500
	NOM	-	-	-	-	-	-	-	-	-
	MAX	.210	.022 [†]	.022 [†]	.205	.165	.105	.105	.055	.610*

JEDEC Registration TO-92.

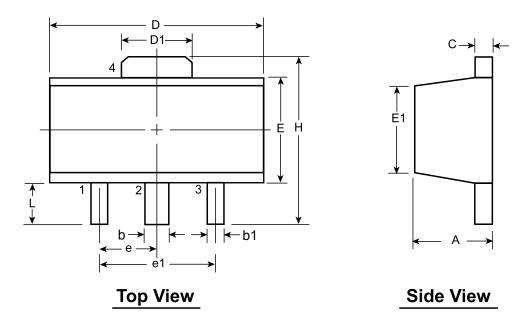
Drawings not to scale.

Supertex Doc.#: DSPD-3TO92N3, Version D080408.

^{*} This dimension is not specified in the original JEDEC drawing. The value listed is for reference only.

[†] This dimension is a non-JEDEC dimension.

3-Lead TO-243AA (SOT-89) Package Outline (N8)



Symbo	ol	Α	b	b1	С	D	D1	E	E1	е	e1	Н	L
Dimensions (mm)	MIN	1.40	0.44	0.36	0.35	4.40	1.62	2.29	2.13			3.94	0.89
	NOM	-	-	-	-	-	-	-	-		3.00 BSC	-	-
	MAX	1.60	0.56	0.48	0.44	4.60	1.83	2.60	2.29		BSC	4.25	1.20

JEDEC Registration TO-243, Variation AA, Issue C, July 1986.

Drawings not to scale.

Supertex Doc. #: DSPD-3TO243AAN8, Version D070908.

Supertex inc. does not recommend the use of its products in life support applications, and will not knowingly sell them for use in such applications unless it receives an adequate "product liability indemnification insurance agreement." Supertex inc. does not assume responsibility for use of devices described, and limits its liability to the replacement of the devices determined defective due to workmanship. No responsibility is assumed for possible omissions and inaccuracies. Circuitry and specifications are subject to change without notice. For the latest product specifications refer to the Supertex inc. website: http://www.supertex.com.

©2008 **Supertex inc.** All rights reserved. Unauthorized use or reproduction is prohibited.

